# **Веса**




make everyday better.




### A Guide to **New Zealand**

We are so excited that you have decided to join Beca and relocate to Aotearoa, New Zealand. We know that the coming weeks and months will be full of excitement, stress and anticipation. We are here to help you to make your move as smooth as it can be.

We have pulled together this handy guide to help you get set up in making Aotearoa your home.







Across Beca, we are one team of 75 nationalities and over the last 100 years, we have been supporting people to make the move to Aotearoa.

There are a couple of things that we can work with you to help make your move more stress-free. We use Crown Relocations who will help you organise your **Flights**, **Shipping**, and **Temporary Accommodation**.

Immigration can sometimes be tricky. We do not have any licensed immigration advisors in-house we are only able to provide publicly available information. We do however have access to an external immigration lawyer who has worked with Beca for many years, so if you do need help, we are more than happy to put you in touch with them.

Aotearoa has something for everyone. On our doorsteps, we have breathtaking landscapes, from lofty mountain peaks and glaciers to mesmerizing blue lakes. We are known for our wine, rugby and the Kiwi way of getting things done as well as our adventure activities and gorgeous journeys across the country.

The Kiwi accent can be pretty confusing for newcomers. A Kiwi can sound Australian, South African and American in the space of five words. If you're moving over there, you should forget everything you've ever learnt about vowel sounds. An 'i' sounds more like 'uh', so 'fish and chips' becomes 'fush and chups'. Meanwhile, an 'e' sounds more like an 'i', which can cause a whole world of confusion.'

New Zealand is a hotbed of tectonic activity. The Pacific Ring of Fire is home to the majority of Earth's volcanoes and earthquakes, and New Zealand sits right on top of it. This means the Kiwis experience around **14,000 earthquakes** every year, although only about **100-150** of them can be felt by humans. Across our offices, we hold earthquake and civil defence drills yearly to help our teams prepare for the event of an earthquake, tsunami or other natural hazards. It is important to have a plan for what to do if you are at home. Get Ready has some great resources to help you make a plan for you and your family.

We have 11 public holidays in Aotearoa that are recognised nationally. Each region also has a Regional anniversary day that is normally observed on a Monday nearest to the actual day. These holidays are only celebrated within each province, and not nationwide. You can find more about public holidays and their dates here.



In preparation for your move, there are several things you can do ahead of landing in New Zealand, however, there are some things where you will have to be physically in the country to organise.

#### **Bank Accounts**

You can open bank accounts online in New Zealand ready for your arrival. Once you arrive you will need to go to your nearest branch with your passport to finalise the opening of the account. In most cases, the branch will be able to give you an EFTPOS card on the spot to access your funds.

You can then request a debit card that you will be able to use online that will be sent out to your address when you are more settled. There are lots of banks to choose from, and it is a personal choice, Beca banks with <u>Westpac</u> and <u>ANZ</u> and for some of their banking products employees get better rates and returns.

Most people still use a bank to transfer their savings into New Zealand dollars. Another alternative worth investigating is a <u>specialist currency brokering firm</u>. They generally don't charge fees and offer highly completive exchange rates. A difference of 3-4% can be worth a lot.

### Inland Revenue (IRD)

The IRD is New Zealand's is our tax department, you can apply for your IRD number using the information on your visa <u>online</u> or when you arrive in New Zealand at an AA centre. Your IRD number identifies you for all the

tax-related events in your life. Your IRD number is unique to you, and you keep the same IRD number for life. You need an IRD number for any tax-related obligations you have or entitlements you get. Beca will need your IRD number in your first month of employment to ensure we tax you at the correct rate. Normally the you will receive your number within 2-10 days of applying.

#### **KiwiSaver**

KiwiSaver is the pension scheme in New Zealand, once you are a New Zealand resident you can enrol. When you are enrolled, you can choose how much you pay into the scheme each month from your pay, you can choose to contribute 3%, 4%, 6%, 8% or 10%. Beca will contribute 3% on top of your taxable pay.

### Converting your driver's license


To convert your driver's license, you will need to go to an <u>overseas conversion site</u>, fill out the application form along with your passport and current driver's license, have an eye test and the agent there will take your photo and signature and pay a fee. You will be issued a temporary license and you will receive your New Zealand license in the post about two weeks later.

You can convert your driver's license and get your IRD number at the same time if you visit an AA conversion site.

### **Cost of Living**

The cost of living in New Zealand may be different from your current geography. This will depend on the region you are choosing to settle in and where you are coming from. You may find that the cost of living is more or less than you are expecting. You can use the <u>Cost of Living Calculator</u> to find out what your income and expenses may be when you arrive.







### Renting a Property

A great website to check for rental properties or properties to purchase is <u>TradeMe</u> or <u>Real Estate</u>.

Both have listings from all real estate agents, so you get all of what you are looking for in one spot. Rental listings don't always show the whole picture. Layout and scale are hard to judge virtually. While homes listed for sale typically share current photos of every room and floor plan, rental listings tend to have fewer photos and often from several years (and tenants) prior. The standard of the Kiwi housing is variable, so it's not always possible to gauge build quality - for better or worse - until you're standing in the property.

Insulation, heating, and cooling are not a given in New Zealand homes. Because of the damp climate, a drafty place can be uncomfortable during the winter months, even in more northern parts of the country. And a beautifully sunny place has the potential to be unbearably hot in the summer without a good cross breeze. You can't know what you're getting until you use your senses to investigate.

It's good to get a feel for how the property will be managed. Will you be subject to regular inspections? Will you be working directly with the landlord or with a property manager? How responsive and dependable are they when you're interacting with them? What aspects of the tenancy are negotiable?

In most cases to be considered for a rental property in New Zealand, you must have viewed it, provide references and pay a bond for the property (normally this is two or four weeks' worth of rent). You can use Beca as a reference and if you have been living in a home you owned before your move to New Zealand, consider getting a reference from the real estate agent who sold your house on its quality and value.

Before you move into a rental property, you will need to sign a <u>tenancy agreement</u>. This is a legal document that outlines everything you and your landlord agree to, such as the rent amount, the length of the tenancy, the bond, the house rules, and the rights and responsibilities of both

parties. You should read the agreement carefully and make sure you understand it before signing.

All rental properties in New Zealand must comply with <u>healthy homes</u> standards. These are minimum requirements for heating, insulation, ventilation, moisture and drainage, and draught stopping in residential properties. The standards aim to make homes warmer, drier, and healthier for tenants. Your landlord or property manager should provide you with information on how the property meets the standards.

If you have any problems or issues with your rental property or your landlord, you should try to resolve them by talking to them first. If that does not work, you can contact <u>Tenancy Services</u>, a government agency that provides information and advice on tenancy matters. They can also help you with mediation or applying to the Tenancy Tribunal, which is a court that deals with tenancy disputes.

### **Buying a property**

In most cases you need to be a citizen or resident to purchase property in New Zealand. To find out whether you are eligible, you can use this tool on the <a href="ImmigrationNew Zealand">ImmigrationNew Zealand</a> website.

### **Purchasing furniture & homewares**

If you are needing to buy furniture or homewares <u>TradeMe</u> and Facebook Marketplace is great for purchasing (and selling) second-hand goods. If you are looking for new items, the following places are worth a visit and have sales regularly.

- Briscoes
- <u>iFurniture</u>
- <u>Nood</u>
- <u>Freedom</u>
- Kmart
- The Warehouse

For larger purchases, it pays to shop around. The online shopping information company <u>PriceMe</u> has a price comparison tool you can use to get an idea of who the main retailers are here and what you might expect to pay for things.



### Food and **Supermarkets**

New Zealand supermarkets are open seven days a week until quite late in the evening. As well as food and drink, supermarkets here sell various household items. If you are aged 18 or over, you can also buy wine and beer in supermarkets.

There are two main supermarkets called Woolworths (formerly known as Countdown) and New World. Most towns and suburbs will have at least one if not both of these stores. Pak'n'Save is another supermarket chain that can be cheap and often has good deals (but it isn't as common). You can check the links below to see where your nearest store is.

- www.newworld.co.nz
- www.woolworths.co.nz
- www.paknsave.co.nz

If you are not able to get to a supermarket, you can choose from a smaller range of food items at a local 'dairy'. A dairy is the Kiwi name for a small convenience or corner store.

### **Getting Around**

Our larger cities tend to be cycle-friendly and have good travel links including driving, bus and in some cities catching the train or ferry. In rural areas, driving is often the only option.

Waka Kotahi is New Zealand's Transport Agency, they have resources and information for anyone who wants to travel in New Zealand. Whether you are driving, cycling, walking, or taking public transport, you can find useful tips and

advice on their website. You can also learn about the New Zealand <u>road code</u>, which is the official guide to traffic rules and safe driving practices.

#### **Transport Options**

Public Transport – Depending on the region you are relocating to in New Zealand, the Public Transport options will differ. Our larger cities and towns tend to have good travel links, including buses and in some cities, trains and ferries. You can discover the public transport options available in your region on the Waka Kotahi Website.

\*Uber\*\*—Most cities and some towns in New Zealand will have Uber and most trips around the City will cost somewhere between \$10 - \$40 depending on where you need to get to.

- Car Sharing Companies like Mevo and CityHop are car-sharing services where you can hire cars and vans by the hour. You can sign up online and collect key cards from a lot of accessible places around the city.
- Buying a car There are lots of places to buy cars including TradeMe (<u>www.TradeMe.co.nz</u>) for secondhand vehicles. Most car yards also have a good selection of new and used cars if you are looking to purchase your own.
  - Any car you buy:
  - must have a WoF (Warrant of Fitness, the Government's safety check). You can and should insist on the WoF being less than one month old. Alternatively, a vehicle may be sold 'as is, where is'. That means its WoF is more than a month old and any risk of not getting a new one is your proble
  - should be currently registered with the New Zealand Transport Agency (NZTA). Look for the expiry date on the white licensing sticker on the left of the windscreen. No matter how long the registration has to run, once you buy you must re-register the vehicle in your name.







If you need urgent medical advice, you can call Healthline on 0800 611 116, a free 24/7 service staffed by trained registered nurses who can assess your health situation and provide guidance on what to do next. For life-threatening emergencies, such as chest pain, difficulty breathing, or severe bleeding, you should dial 111 and ask for an ambulance. Emergency services are free of charge in New Zealand.

Depending on the severity and type of your injury or illness, you may have different options for care. One option is to go to a hospital emergency department, where you will be triaged and treated according to your condition. Another option is to visit an after hours care clinic, which are usually open until late at night and can handle minor injuries and illnesses. You can find your nearest after hours care clinic on the <a href="Healthpoint website">Healthpoint website</a>.

New Zealand has a scheme called <u>ACC</u> (Accident Compensation Corporation), which provides

comprehensive, no-fault personal injury cover for anyone in New Zealand, regardless of how or where they were injured. This means that if you have an accident or injury, you can get treatment and support from ACC. ACC covers most of the costs of your treatment, rehabilitation, and compensation for lost income, but you may have to pay a co-payment fee for some services, such as visiting a GP, dentist, or physiotherapist.

For all non-urgent care, you will need to make an appointment with your local Doctor. You will need to register with a local practice and dentist when you arrive. All the information about the local hospitals, GP Practices and Dental care can be found on the <u>Healthpoint website</u>.

If you have a long-term work visa valid for a minimum of two years, you will meet the Ministry of Health criteria for publicly funded healthcare and will be eligible to join the Beca Southern Cross Medical insurance scheme. The amount Beca will contribute each year will be outlined in your letter of offer. Once you start with us, you will meet with a Southern Cross representative who will discuss your health insurance options for you and your family.



### Childcare & Schooling

If you have children, finding a good school and getting them settled in will be a priority for you. Fortunately, you can feel confident about New Zealand's education system. Immigration New Zealand have a useful guide on childcare and schooling to help you discover our education system.

Plunket provides a range of free services aimed at improving the development, health and wellbeing of children under the age of five within New Zealand. Plunket offers free health and development checks, a 24/7 parenting helpline, and a range of local services doing everything from antenatal classes to car seat installation. It is free to enrol with Plunket and they also run parenting groups across New Zealand once set up, you can find one in your area to grow your network of other families.

Early childhood education, while not compulsory, is widely available in varying forms from play centres where parents participate in care to full day drop-off day-care. For children aged three and four, the first 20 hours a week of early childhood education is funded by the New Zealand government regardless of means. As you may expect, some centres run long waitlists while others have standing availability, and not every type of care is available in every neighbourhood.

### Choose the school that's best for your family.

Children typically start year one at primary school on or near their fifth birthday, regardless of when it falls in the year, though parents may opt to start a child at age six. There are 13 'Years' in the New Zealand system, divided

into two (primary, college) or three schools (primary, intermediate, college), depending upon the zone.

For state (public) schools, enrolment is determined by a geographic zone with some schools accepting applications from students outside their catchment area. There are also private schools with offerings ranging across secular and religious models.

### **Education goes beyond academics.**

State schools follow a <u>national curriculum</u> overseen by the Ministry of Education, which is focused on giving students a broad general education. Students tend to move through year levels with similarly aged peers, and teachers adapt curriculum to the ability of the student.

New Zealand culture is a big part of the learning experience. Māori culture (tikanga Māori) and language (te reo Māori) are integrated into the curriculum in most schools, starting in early childhood education. Key national values show up in the way that schools reward their students and operate classrooms.

Outside of the classroom, kids are encouraged to participate in sport, through both robust physical education and extracurricular activities. Although competition is often present, there is emphasis on working as part of a team and on good sportsmanship. When the effort is what's rewarded, the outcome becomes less important.

### The School Year

The academic year is the calendar year: it begins in late January or early February and ends in mid December. There are four terms with a 2-week break between terms and national and regional holidays sprinkled throughout the year.



### Citizens Advice Bureau

The Citizens Advice Bureau (CAB) provide free, confidential and independent information and advice to anyone. They help people know what their rights are and how to access services they need. Many CAB locations also have migrant connect sites, which offer walk-in services for new migrants.

You can contact the CAB on 0800 376 222 or <u>find your local centre</u> online.

### **Community Groups**

Moving to a new country can be both exciting and challenging. It may take some time to adjust to the different culture and lifestyle. One of the best ways to settle in is to get involved in your local community and meet new people who share your interests and experiences.

**Newcomers Network** – The Newcomers Network is a nationwide network of groups that welcome newcomers to their local communities. They organise regular events and activities where you can meet other people, make friends and have fun. You can find a newcomers group near you on their website.

**Community Organisation Directory** – The Community Organisation Directory is an online directory of over 10,000 community organisations in New Zealand. You can search for groups by location, category, service or keyword.

**Beca Communities & Affinity Groups** – Across Beca we have a variety of affinity groups and communities that organise events and initiatives for staff, such as sports teams, social clubs, cultural groups, wellness programmes and more. You can find out more about these communities and how to join them on the Beca intranet page.

### **Job & Industry Training**

**Learn at Beca** – The Learn at Beca portal is your one stop shop for all the learning and development available at Beca. It is organised by academies to make things easy to find and covers all the important areas of development at Beca.

You will find information on our major programmes, such as our graduate and intermediate programmes. You will also find information on developing your client facing and delivery skills. Other areas such as leadership development and technical development are also covered.

It includes a section for new starters including what learning is mandatory and an area for people wanting to develop any learning yourself you can find guidance on best practice, what resources are available to you and Beca's learning and development framework.

### **Industry Training**

**Engineering New Zealand:** Engineering New Zealand is the professional body for engineers in New Zealand. They offer credential checks for overseas-qualified engineers who want to work in New Zealand, as well as the Chartered Professional Engineer (CPEng) status, which is a mark of quality and competence for engineers.

<u>SIGIE Training:</u> This is a training programme for migrant engineers who want to work in New Zealand. It covers topics such as engineering practice, standards, codes, regulations, ethics, and communication.

Other Industry Bodies: Depending on your area of expertise and interest, you may want to join or get certified by other relevant industry bodies, such as the Project Management Institute (PMI), the New Zealand Institute of Quantity Surveyors (NZIQS), or the New Zealand Institute of Architects (NZIA). These bodies offer networking, learning, and recognition opportunities for professionals in their fields.

### **Job & Industry Hazards**

As part of your induction you will be given detailed information and training about relevant site and industry hazards. Further information can also be found on the Health & Safety Intranet page and as you complete your Health & Safety modules and Work Instructions. If you are visiting one of our client sites, you will be required to complete the Beca Be Site Wise Training or participate in <a href="Site Safe">Site Safe</a> Training. We encourage you to ask your Manager any questions about job or industry hazards during your induction, or at any time.

#### **Site Safe Training**

Site Safe is an organisation that provides health and safety training and qualifications for the construction industry. Beca partners with Site Safe to ensure that our staff have the skills and knowledge to work safely on site. You can find out more about Site Safe and the courses they offer on their website: https://www.sitesafe.org.nz/



## Key Contacts – Resources

Who to contact	Contact Details	When to contact them
Emergency Services	Dial 111	If there is an emergency
Beca	Details of your talent acquisition partner and section manager will be on your Letter of Offer or if you have already commenced you can contact us through Microsoft teams. If in doubt call 09-300 9000	If you need support or information whilst you settle in
Immigration New Zealand		For information regarding immigration- related matters, including the border exception process and individual immigration cases
Healthline	0800 611 116	If you have any (non-COVID-19 related) health needs or questions
Community Pharmacies	You should be able to find your community pharmacy's contact details here: www.healthpoint.co.nz	If you have health needs or questions.
General Practices (GP's)	find them here: www.healthpoint.co.nz	
Benestar	0800 360 364 www.benestar.com Company ID: BECA // Token: (case sensitive): BECA01	Benestar provides three free confidential counselling sessions. All Beca employees and their partner or spouse are entitled to use this service.
Migrant Connect	www.cab.org.nz/find-a-cab/migrant-connect/	Support getting settled into New Zealand through an independent, confidential and free service.
New Zealand Now	https://www.newzealandnow.govt.nz/	A New Zealand Government website is packed with useful, reliable information to help you get settled.
Ministry of Ethnic Communities	https://www.ethniccommunities.govt.nz/	The Ministry for Ethnic Communities is the government's chief advisor on ethnic communities, ethnic diversity and the inclusion of ethnic communities in wider society.
Human Rights Commission	https://www.hrc.co.nz/	The Human Rights Commission Advocate and promote respect for human rights in New Zealand and provides information to the public about discrimination and helps resolve discrimination complaints.
Citizens Advice Bureau	https://www.cab.org.nz/ 0800 367 222 Or find your nearest Citizens Advice Bureau https://www.cab.org.nz/find-a-cab/	The Citizens Advice Bureau provides free, confidential, independent information and advice to everyone. They help you understand your rights and how to access the services you need.





www.beca.com